



Data-Driven Pedagogy: Harnessing Early-Semester Student Feedback and AI for Educational Enhancement

Dr. Tridib Saha and Dr. Caryn Lim Monash University Malaysia









MONASH MALAYSIA AT A GLANCE

9200+ Students from 76 Countries

~600 Staff

7 Schools

28 Undergraduate degrees

500+ Units offered





End of semester SETU

Mid-semester Schooladministered or ad hoc educator administered feedback surveys

Early Semester Student Feedback Survey (ESSFS) introduced in 2021

Survey runs from Week 4-5

STUDENT EVALUATIONS AT MONASH MALAYSIA

Likert Scale Questions

- 1 In this unit, the **learning outcomes** have been made clear to me.
- 2 The **guidelines** are very clear about what is required for each assessment in this unit.
- 3 There are **pre-class activities** for me to do in preparation for my classes.
- 4 My Moodle site makes it clear what I am expected to do on a weekly basis.
- 5 I have already had useful **feedback** on how I am doing in this unit (this is feedback on your progress and does not have to be related to assessment).
- 6 In this unit, there are opportunities to **ask questions and discuss** issues.
- 7 The classes in this unit actively engage me to help my learning.
- 8 The **digital resources** provided in this unit are useful for my learning (e.g. video/audio files, internet links, e-reference material, digital games, interactive unit resources, etc.)

Open-Ended Questions

- 10 What is really working that helps your learning in this unit?
- 11 What can be improved to better help your learning in this unit?

WHY **ESSFS**?







Formative evaluation

Providing educators with an opportunity to gauge efficacy

Support educators

As a tool to provide actionable insights and focus on key L&T practices

Student outcomes & experience

Have an impact on current students and address issues early on



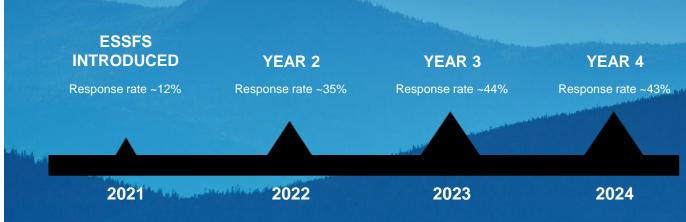
End of semester SETU

Mid-semester Schooladministered or ad hoc educator administered feedback surveys

Early Semester Student Feedback Survey (ESSFS) introduced in 2021

Survey runs from Week 4-5

STUDENT EVALUATIONS AT MONASH MALAYSIA





End of semester SETU

Mid-semester Schooladministered or ad hoc educator administered feedback surveys

Early Semester Student Feedback Survey (ESSFS) introduced in 2021

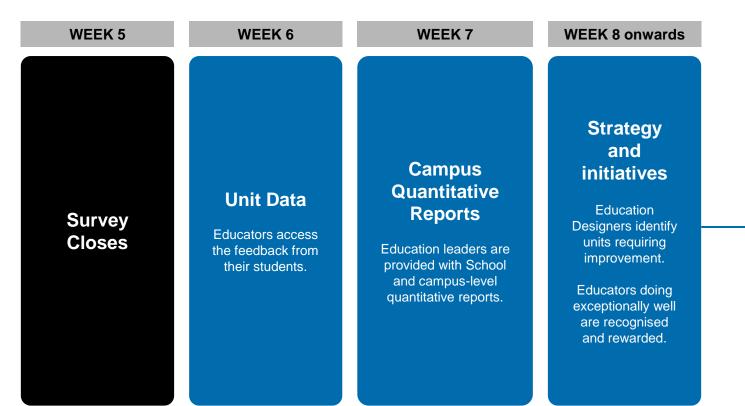
Survey runs from Week 4-5

STUDENT EVALUATIONS AT MONASH MALAYSIA

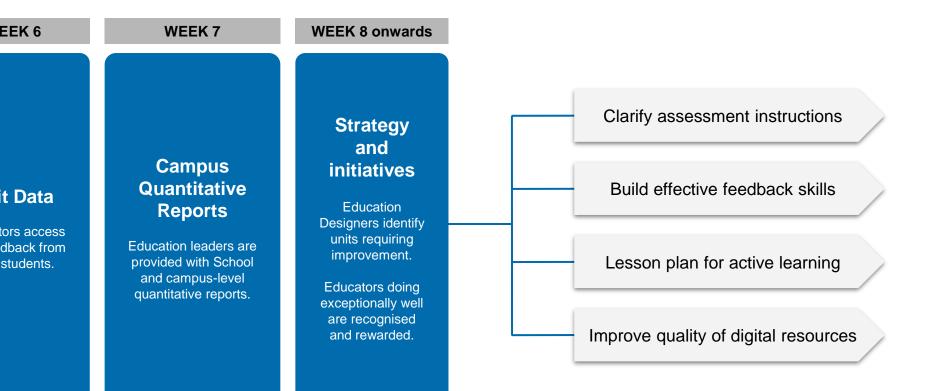


*projected











1. Large data set

2. Time to analyse qualitative data

3. Inability to identify concerning/alarming comments

QUALITATIVE REPORT

ESSFS Qualitative Analysis

Topic Level 1

Topic Level 2

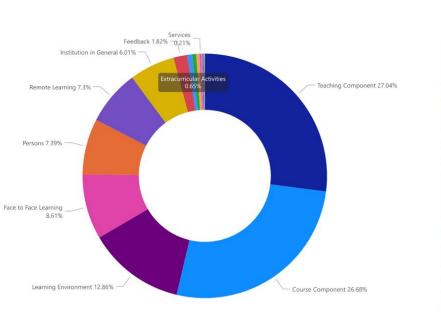
Topic Level 3 Topic Level 4

Filter and drill down

School		Year	
All	\sim	All	\sim
Semester			
All			\sim
Year Level			
All			\sim
Sentiment			
All			\sim
ESSFS Que	stion		
Question 1			\sim

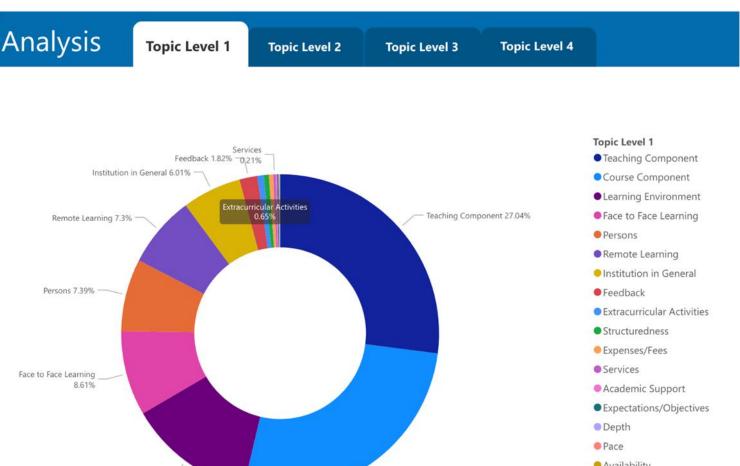
To learn more about whats in each Topic, click on your preferred topic in the donut chart and click "Topic Breakdown".







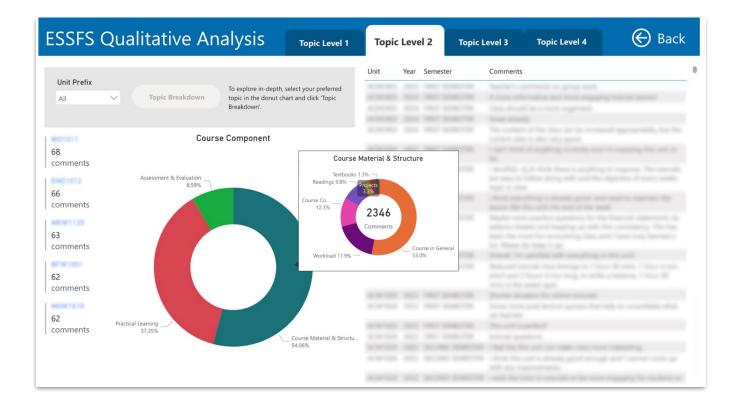
QUALITATIVE REPORT



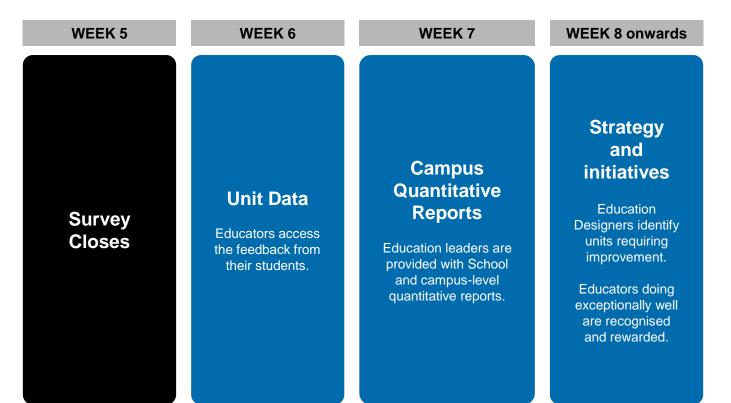


MALAYSIA

QUALITATIVE REPORT









POST SURVEY (2024)

			· — · ·	`

WEEK 5	WEEK 6	WEEK 7	WEEK 8	WEEK 8 onwards
Survey	Unit Data	Campus Quantitative Reports Education leaders are provided with School and campus-level quantitative reports.	School Reports Analysed	<section-header><section-header><text><text><text></text></text></text></section-header></section-header>
Closes Educators the feedba	Educators access the feedback from their students.	Campus Qualitative Reports Accessible via PowerBI reports	summary of the feedback including recommendatio ns for each School	



CONTEXT

1 School 1 Course 77 Units 50+ Educators

OBJECTIVE

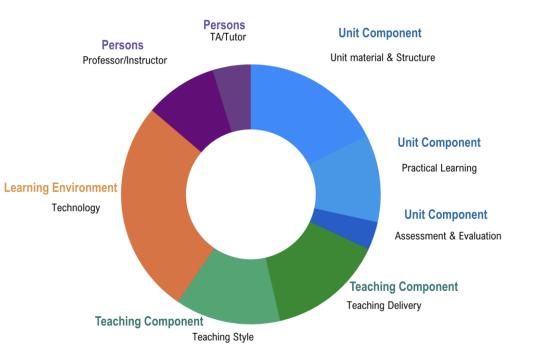
Review and ensure constructive alignment across the course

Get educator buy-in

HOW?

Establish the "why" using ESSFS qualitative data

DRIVING CHANGE







MALAYSIA

Does ESSFS help to improve SETU?



Quantitative indicators of students' experience of learning and teaching



average agreement rate for all units taught



of all units taught achieve overall satisfaction of at least 3.8



ESSFS



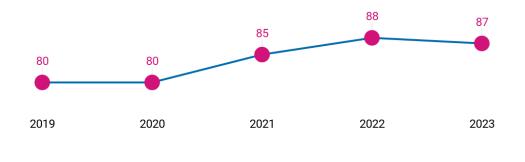
Quantitative indicators of students' experience of teaching and learning



ESSFS

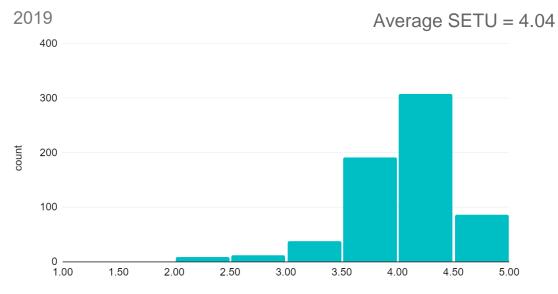


Quantitative indicators of students' experience of teaching and learning

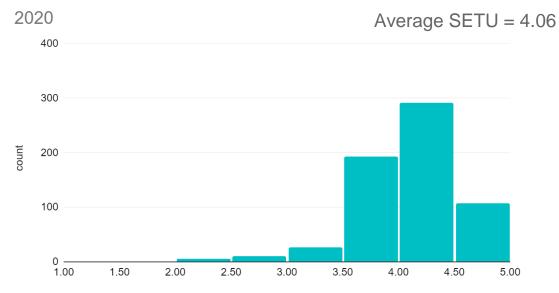


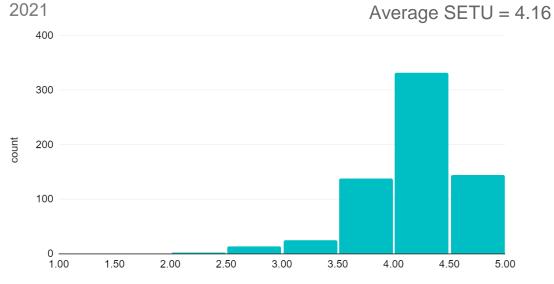
SETU





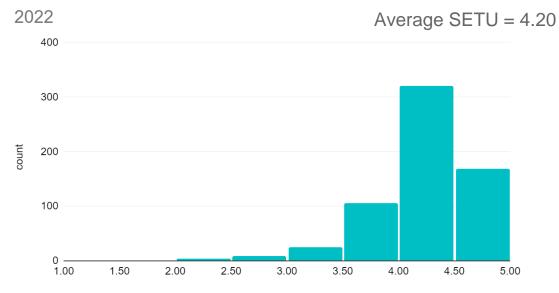




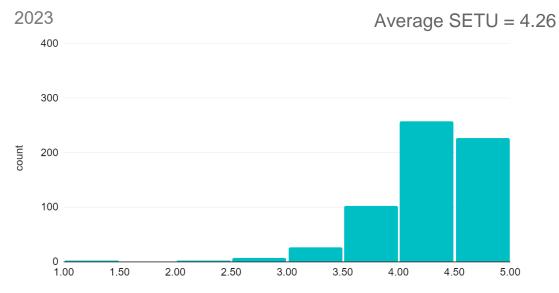














STATISTICAL ANALYSIS

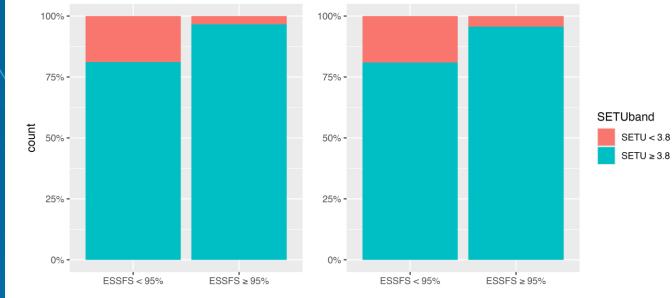
- □ ESSFS and SETU data from 2022 2023
- Grouped into two categories and four bands:

ESSFS < 95 %	SETU < 3.8
ESSFS ≥ 95 %	SETU ≥ 3.8

- □ Is there a correlation between ESSFS and SETU bands?
- □ Is there a correlation between ESSFS bands and SETU scores?



2023



2022

ESSFS Bands

ESSFS & SETU ANALYSIS



SURVEY IMPACT

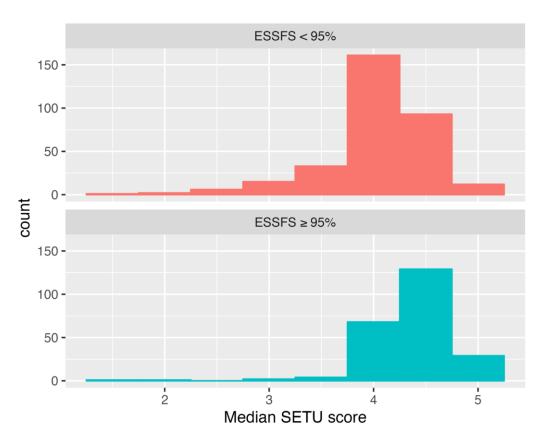
A chi-square test of independence was performed on 2022 - 2023 data to examine the relation between ESSFS and SETU scores.

The relationship between these variables was statistically significant for both years.

	2022	2023
X ²	29.9	28.0
df	1	1
N	557	578
P value	<.001	<.001

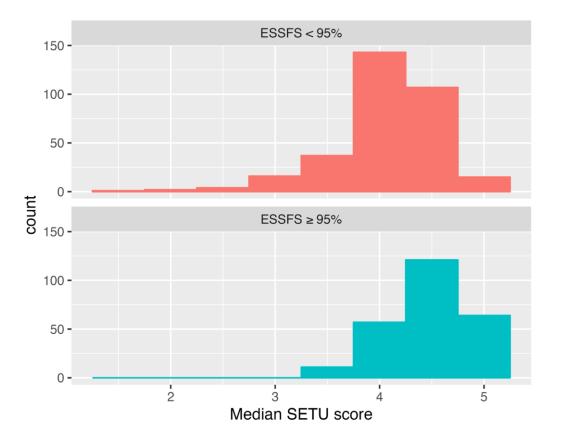


2022



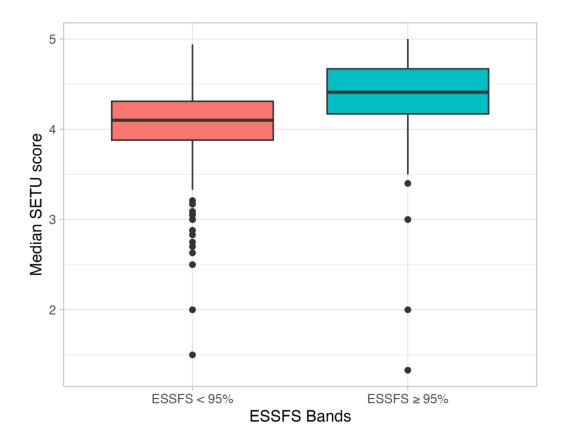


2023



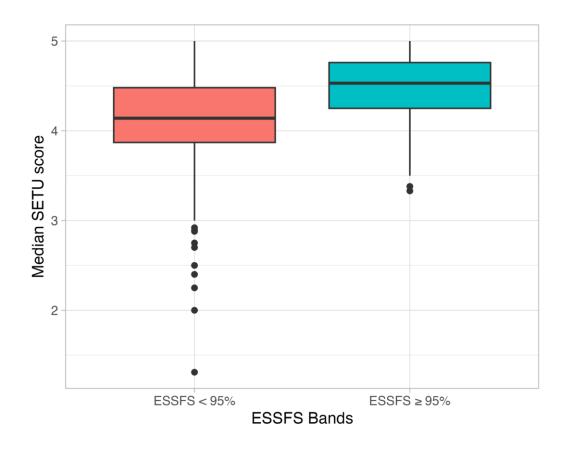














SURVEY IMPACT

	2022		2023		
ESSFS Band	< 95 %	≥ 95%	< 95 %	≥ 95%	
Unit count (N)	323	234	325	253	
Mean (SETU)	4.04	4.38	4.09	4.49	
SD (SETU)	0.48	0.42	0.51	0.35	
Cohen's d	0.74		0.89		
<i>p</i> -value	<.001		<.001		

Statistically significant (p < .001) Large effect size (Cohen's d 0.7 - 0.9)



SURVEY IMPACT

CONCLUSION

Units with high ESSFS agreement rates are more likely to have better overall student satisfaction in SETU



CHALLENGES AND OPPORTUNITIES

Survey Administration

- System improvement
- Data integration
- Moodle integration

Data Analysis (MLY)

- Topic and sentiment coding
- Quality of recommendations and alerts
- Blue integration

Feedback → Improvement

- Addressing feedback in time
- Balancing centrally-led and educator-led initiatives



MALAYSIA

THANK YOU

Tridib Saha (tridib.saha@monash.edu) Caryn Lim (caryn.lim@monash.edu)



MALAYSIA









